

5 Steps

To the Successful Use

of Canvas Outcomes



Assessment Tools



Get Buy In

Get buy-in from your educational team (both leadership and faculty)

Show the benefits of Assessment Tools and Outcomes (the hook)

- Improve Student Learning
- Assist with the accreditation process (data mining)
- Canvas Reports
- Learning Mastery Gradebook



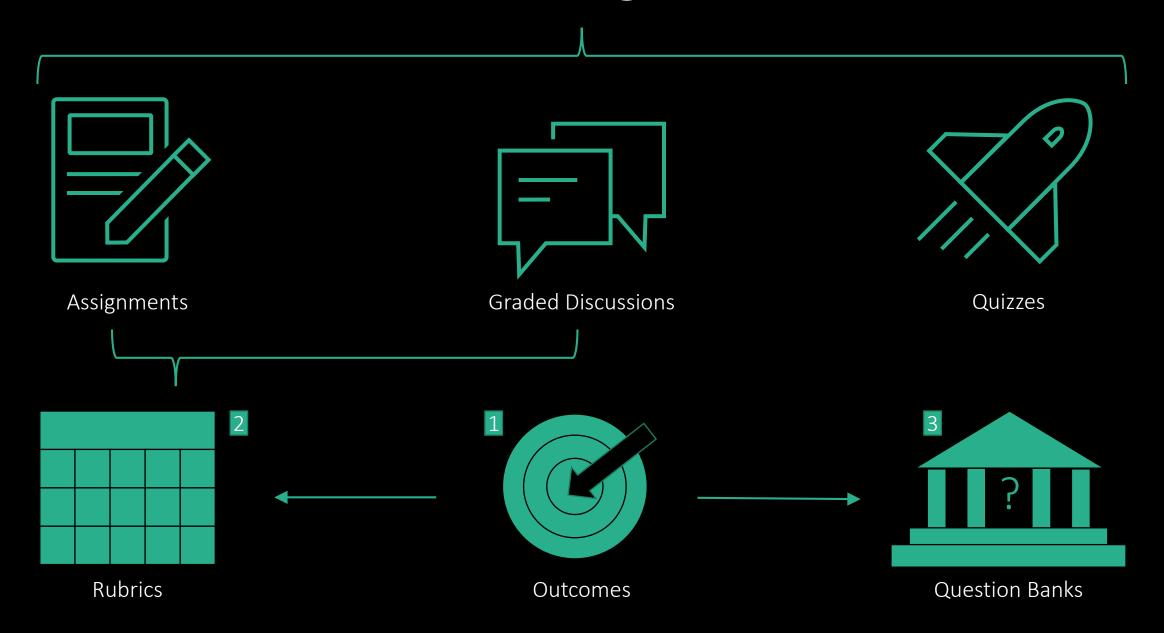
Become Familiar With Canvas's Assessment Tools

- Assignments
- Discussions
- Quizzes
- Outcome aligned rubrics
- Question banks

Canvas Assignments



Canvas Assignments

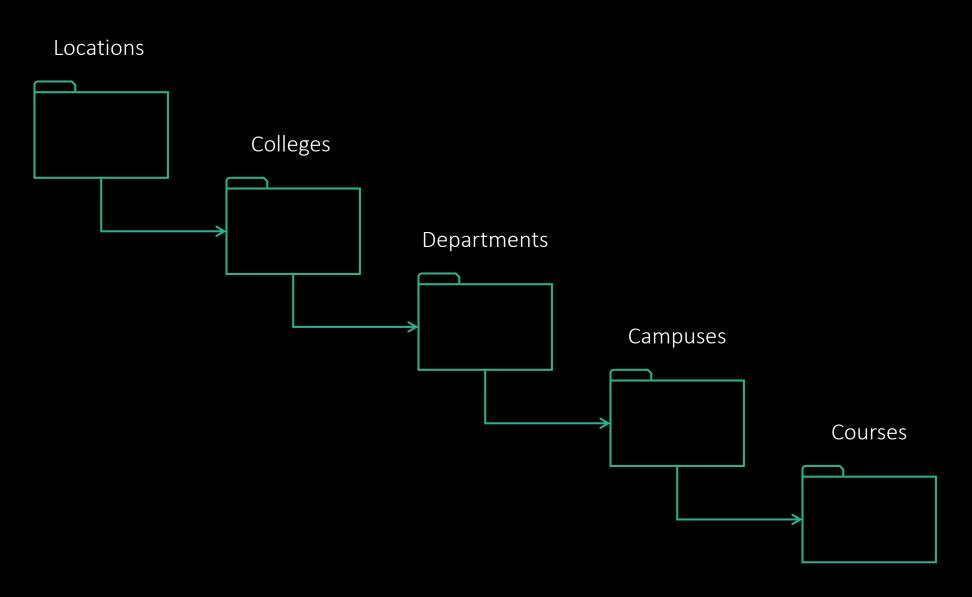




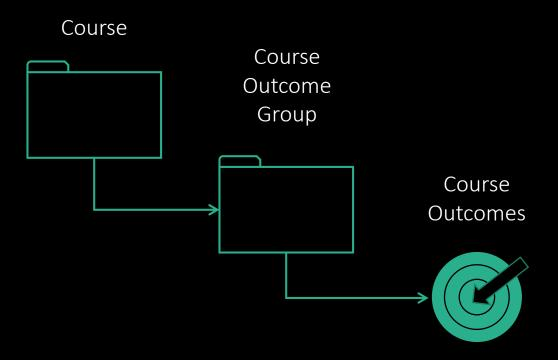
Leverage Touro's Canvas Framework

- The Canvas sub-account (institutional) hierarchy:
 - Mimics the structure of Banner's course catalogue.
 - Enables academic administrators to create school-specific grade schemes, question banks, rubrics, and outcomes which are available to all downstream courses.
 - Enables academic administrators to run outcome reports for all downstream courses with assignments that are aligned to institutional outcomes.

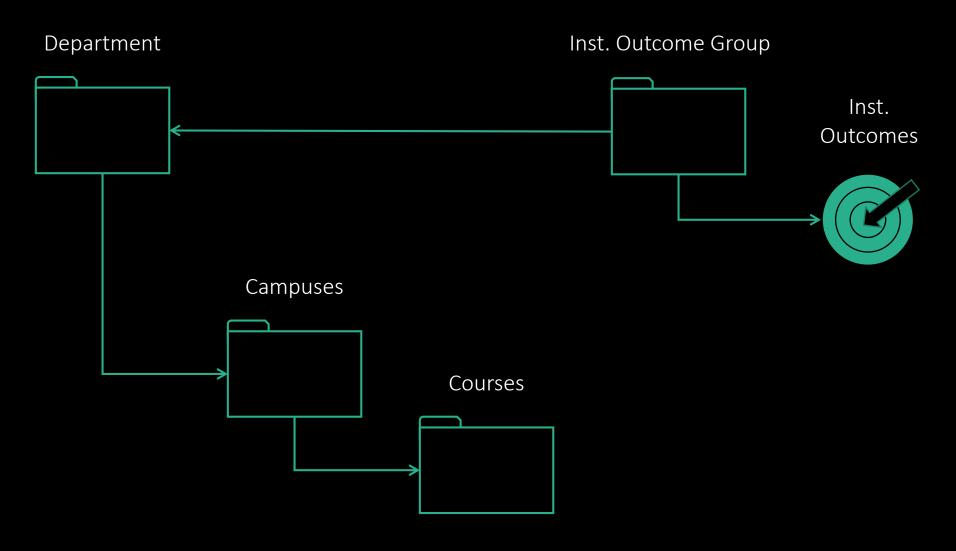
TCUS Canvas Institutional Hierarchy



Course Level Outcomes



Canvas Account Hierarchy





Outcome Setup Process

- Curriculum Mapping should be completed prior to implementing outcomes
- Criteria Rating
- Calculation Types
- Using a *.csv file to import program outcomes



Workshops

- Small group workshops for participants
- Template for participants to complete prior to the workshop
- Time during workshop for participants to align the course objectives to graded assessments.

Questions & Answers (15 min)